

OPENNING ACCOUNT & DEBIT CARD VIA SHINHAN SOL VIET NAM







INTRODUCTION

- SOL Mobile Banking is an application of Shinhan Bank Vietnam, to help customers experience banking products and services in the most convenient way;
- For new account opening customers, please refer to below instruction to open account and debit card.

WHAT YOU SHOULD PREPARE





Chip-based Identification card (**)



"Shinhan SOL Vietnam" application

You could download it on App Store/ Google Pay





Or: Scan this QR for downloading



- (*) Apply for Vietnam valid phone number only;
- (**) Support for resident Vietnamese customer only.





STEPS TO APPLY FOR ACCOUNT & DEBIT CARD VIA SOL APP



1. Device validation

- Download & open Shinhan SOL application;
- Device validation



2. Take photo of Identity Document

- Take photo of valid Vietnam ID document
- Scan ID with NFC supported technology



3. Face recognition

• Take selfie for face matching



4. Input information & Register card

- Input personal and occupation information;
- Register for card, account, E-banking service.



5. Sign contract with e-Signature

- Review application;
- Sign contract with valid e-Signature.

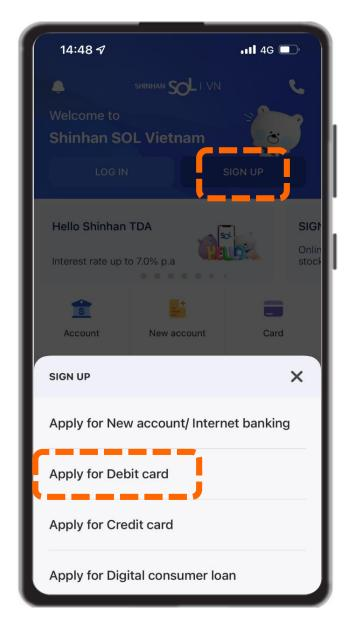


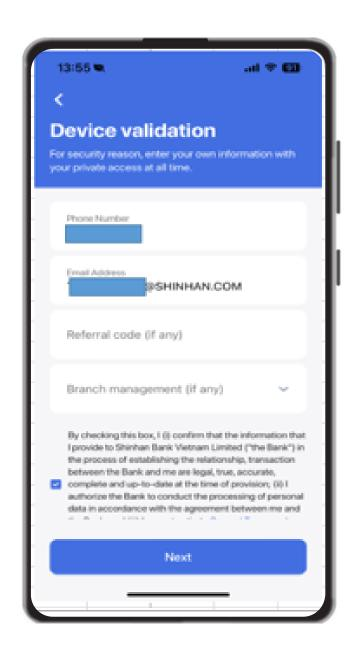




PROCESSING

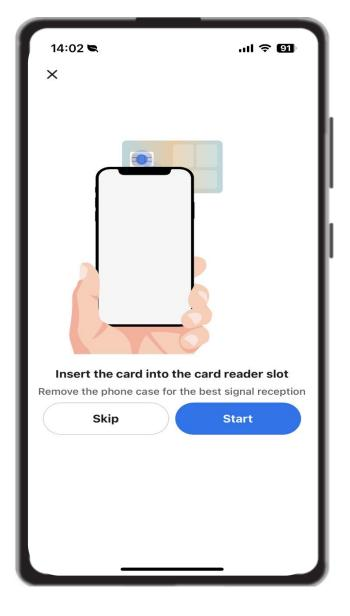
Step 1: Device validation





Step 2: Take photo of Identity Document



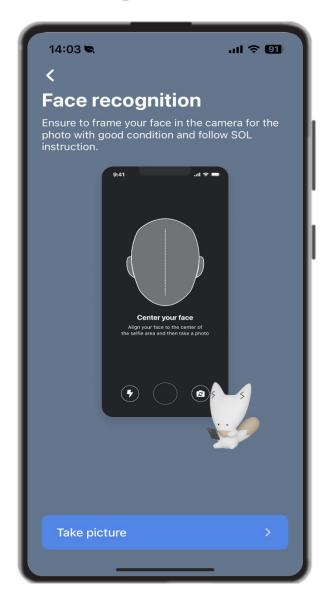


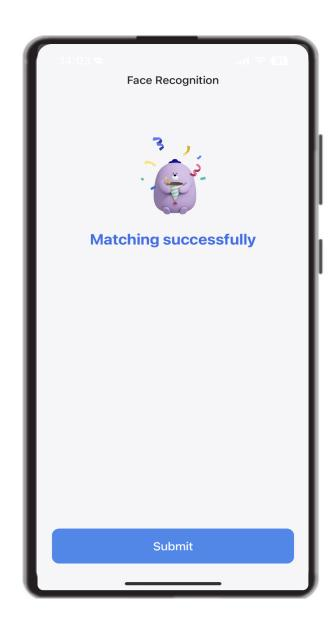




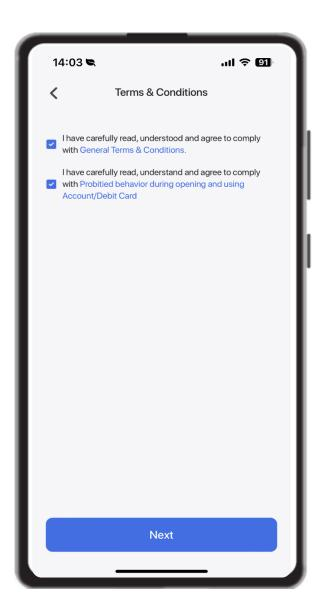
PROCESSING (cont.)

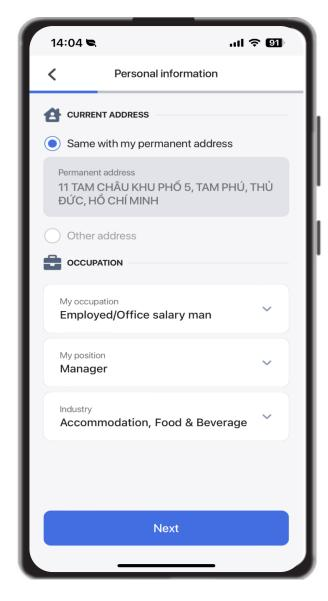
Step 3: Face recognition

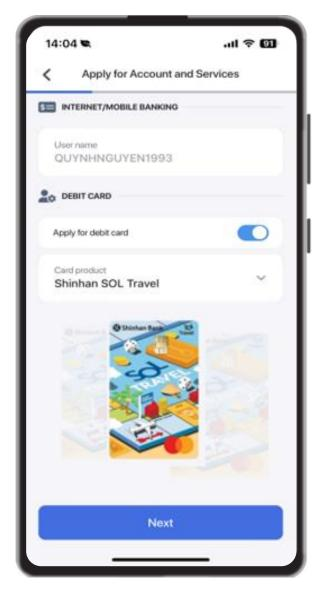




Step 4: Input information & Register card, other E-banking services








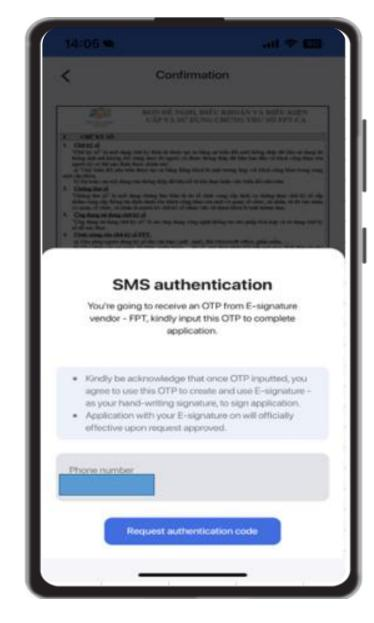


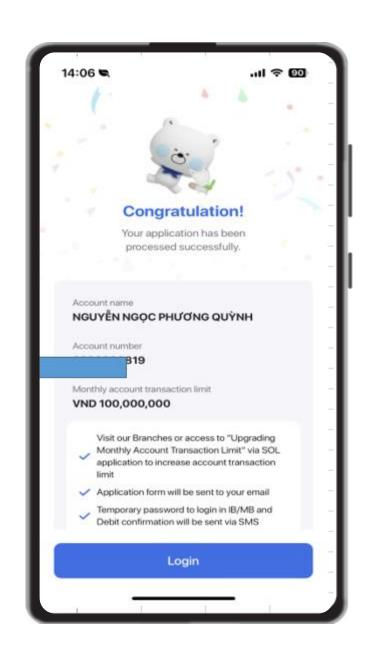


PROCESSING (cont.)

Step 5: Sign contract with e-Signature







Maximum transaction limit for account & Debit card via this flow is 100 million VND/month. For higher monthly transaction limit, please visit our Branch/Transaction office to complete verification process.

Kindly find nearest Branch/Transaction office here







THANK YOU FOR YOUR TRUST IN USING SERVICE WITH SHINHAN BANK VIETNAM



